< Multi-Function Transistor >

RT8H065C

latch circuit

DESCRIPTION

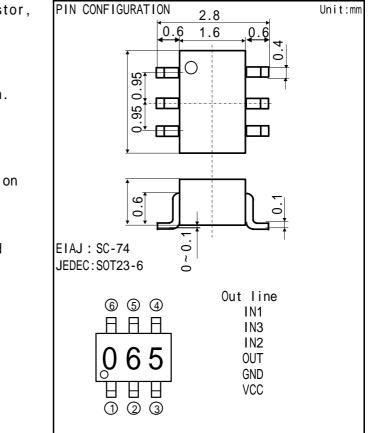
RT8H065C is a NPN transistor, a PNP transistor, and the compound transistor constituted by resistance. This transistor enables a miniaturization of the set and a great reduction in parts and man-hours. The circuit is composed as a latch function.

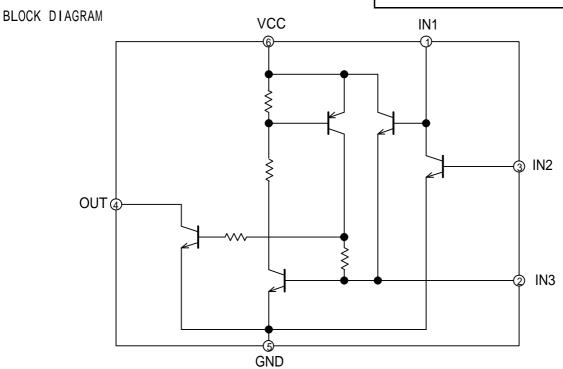
FEATURE

The miniaturization of a set and high-density mounting are possible. The power supply voltage range of operation is wide.

APPLICATION

Latch operation to protect over voltage and over current, such as a AC adapter.





FUNCTIONAL DESCRIPTION OF TERMINAL

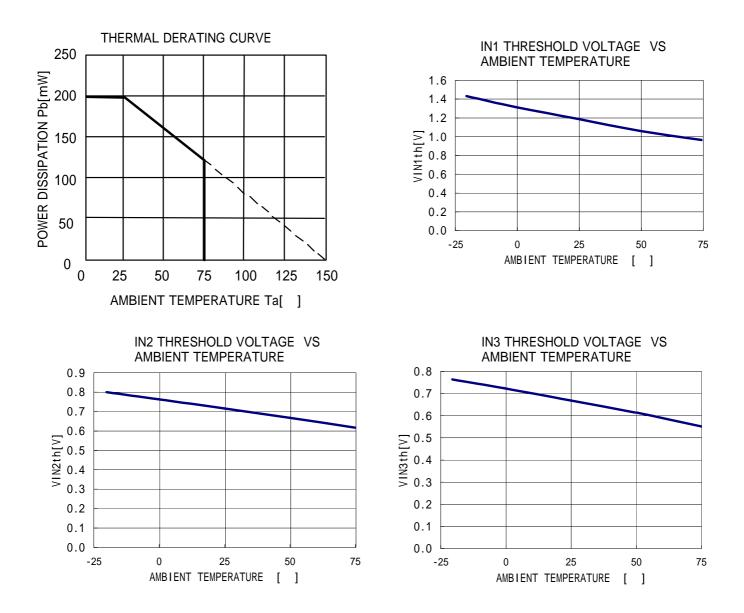
Pin number	Symbol	Functional Description
1	IN1	Input 1
2	IN3	Input 3
3	IN2	Input 2
4	OUT	Output
5	GND	Ground
6	Vcc	Supply voltage

ABSOLUTE MAXIMUM RATINGS (unless otherwise noted, Ta = 25)

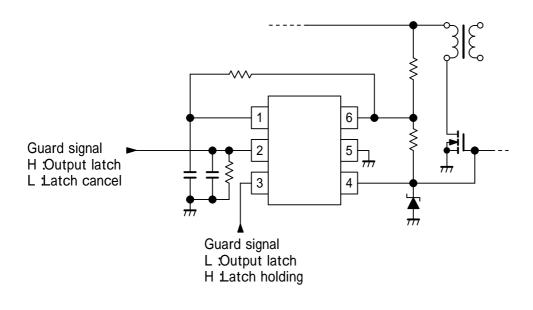
Symbol	Parameter	Conditions	Ratings	Unit
Vcc	Supply voltage		37	V
lsink	Output sink current		15	mA
VOUT	Output voltage		Vcc	V
VIN	Input voltage		-0.4	V
Pd	Power Dissipation		200	mW
К	Thermal derating	Ta 25	1.6	mW/
Тj	Junction temperature		150	
Tstg	Storage temperature		- 40 ~ +150	
Topr	Operating temperature		- 20 ~ +75	

ELECTRICAL CHARACTERISTICS (Vcc=22V、Ta=25 Unless otherwise noted)

Symbol	Parameter	Test condition	Limits			Unit
			Min	Тур	Max	Unit
Vcc	Supply voltage	Vcc series resistance 82K	-	22	36	V
		output pull-up resister 30K				
Icc(OFF)0	Off-state Circuit current	Vcc series resistance 82K	-	0	1	uA
		output pull-up resister 30K				
Icc(ON)	On-state Supply current	Vcc series resistance 82K	-	250		uA
		output pull-up resiste 30K				uA
VIN1th	IN1 threshold voltage	Vcc series resistance 82K	1.0	1.2	1.4	V
		output pull-up resiste 30K				
VIN2th	IN2 threshold voltage	Vcc series resistance 82K	0.54	0.69	0.84	V
		IN1 pull-up resiste 30K				
VIN3th	IN3 threshold voltage	Vcc series resistance 82K	0.5	0.65	0.8	V
		output pull-up resiste 30K				
Vosat	Output saturation voltage	Vcc series resistance 82K		0.4	0.6	V
		Io=6mA				



APPLICATION CIRCUIT EXAMPLE



ISAHAYA ELECTRONICS CORPORATION

Keep safety first in your circuit designs!

-ISAHAYA Electronics Corporation puts the maximum effort into making semiconductor products better and more reliable, but there is always the possibility that trouble may occur with them. Trouble with semiconductors may lead to personal injury, fire or property damage. Remember to give due consideration to safety when making your circuit designs, with appropriate measures such as (1) placement of substitutive, auxiliary, (2) use of non-farmable material or (3) prevention against any malfunction or mishap.

Notes regarding these materials

•These materials are intended as a reference to our customers in the selection of the ISAHAYA products best suited to the customer' s application; they don't convey any license under any intellectual property rights, or any other rights, belonging ISAHAYA or third party. •ISAHAYA Electronics Corporation assumes no responsibility for any damage, or infringement of any third party's rights, originating in the use of any product data, diagrams, charts or circuit application examples contained in these materials.

All information contained in these materials, including product data, diagrams and charts, represent information on products at the time of publication of these materials, and are subject to change by ISAHAYA Electronics Corporation without notice due to product improvements or other reasons. It is therefore recommended that customers contact ISAHAYA Electronics Corporation or an authorized ISAHAYA products distributor for the latest product information before purchasing product listed herein.

ISAHAYA Electronics Corporation products are not designed or manufactured for use in a device or system that is used under circumstances in which human life is potentially at stake. Please contact ISAHAYA Electronics Corporation or an authorized ISAHAYA products distributor when considering the use of a product contained herein for any specific purposes, such as apparatus or systems for transportation, vehicular, medical, aerospace, nuclear, or undersea repeater use.

•The prior written approval of ISAHAYA Electronics Corporation is necessary to reprint or reproduce in whole or in part these materials. •If these products or technologies are subject to the Japanese export control restrictions, they must be exported under a license from the Japanese government and cannot be imported into a country other than the approved destination. Any diversion or re-export contrary to the export control laws and regulations of Japan and/or the country of destination is prohibited.

Please contact ISAHAYA Electronics Corporation or authorized ISAHAYA products distributor for further details on these materials or the products contained therein.