FOR HIGH FREQUENCY AMPLIFY APPLICATION SILICON NPN EPITAXIAL TYPE

DESCRIPTION

2SC5620 is a super mini package resin sealed silicon NPN epitaxial transistor.

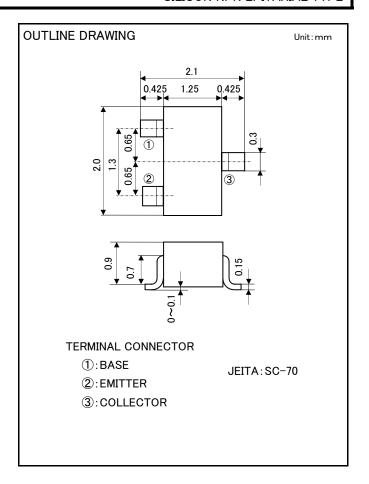
It is designed for high frequency voltage application.

FEATURE

- High gain bandwidth product. fT=4.5GHz
- ·High gain, low noise.
- ·Can operate at low voltage.
- ·Super mini package for easy mounting.

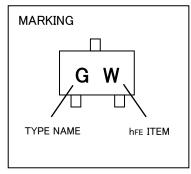
APPLICATION

For TV tuners, High frequency voltage amplifier, Cellular phone system



MAXIMUM RATINGS (Ta=25°C)

Symbol	Parameter	Ratings	Unit	
VCBO	Collector to Base voltage	20	٧	
VCEO	Collector to Emitter voltage	ctor to Emitter voltage 12		
VEBO	Emitter to Base voltage	3	V	
IC	Collector current	50	mA	
PC	Collector dissipation	125	mW	
Tj	Junction temperature	+150	°C	
Tstg	Storage temperature	-55 ~ +150	°C	

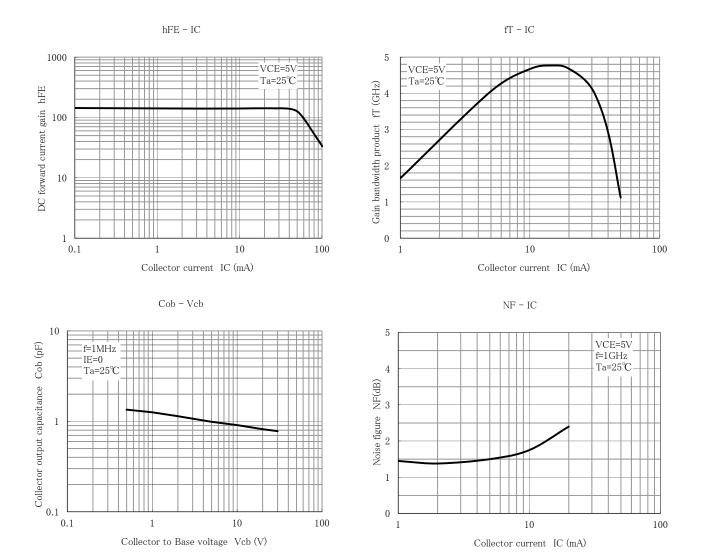


ELECTRICAL CHARACTERISTICS(Ta=25°C)

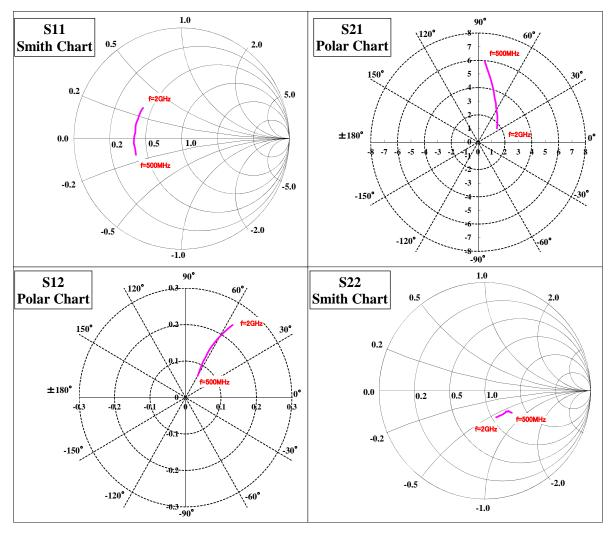
Symbol	Davianiatas	T	Limits			11.5
	Parameter	Test conditions	Min	Тур	Max	Unit
ICBO	Collector cut off current	VCB=10V, IE=0mA	_	_	1.0	μΑ
IEBO	Emitter cut off current	VEB=1V, IC=0mA	_	_	1.0	μΑ
hFE	DC forward current gain	VCE=5V , IC=20mA	50	-	250	_
fT	Gain bandwidth product	VCE=5V, IE=20mA	_	4.5	-	GHz
Cob	Collector output capacitance	VCB=5V, IE=0mA , f=1MHz	_	1.0	-	pF
S21 ²	Insertion power gain	VCE=5V, IC=20mA , f=1GHz	7.5	9.0	-	dB
NF	Noise figure	VCE=5V, IC=5mA, f=1GHz	_	1.5	_	dB

2SC5620

FOR HIGH FREQUENCY AMPLIFY APPLICATION SILICON NPN EPITAXIAL TYPE



Frequency	S11		S21		S12		S22	
(MHz)	Mag	Ang(deg)	Mag	Ang(deg)	Mag	Ang(deg)	Mag	Ang(deg)
500	0.449	-160.9	5.972	85.3	0.068	59.9	0.326	-38.7
600	0.442	-168.1	5.047	80.6	0.079	61.2	0.319	-38.8
700	0.446	-174.0	4.400	76.3	0.089	62.2	0.311	-39.3
800	0.443	-179.4	3.869	72.4	0.100	62.9	0.295	-39.8
900	0.439	176.8	3.456	69.0	0.111	63.2	0.291	-40.1
1000	0.434	172.7	3.142	65.0	0.123	63.0	0.289	-42.4
1100	0.437	169.1	2.872	62.2	0.133	62.9	0.278	-43.2
1200	0.441	165.7	2.673	58.8	0.144	62.9	0.277	-44.8
1300	0.443	162.9	2.499	55.3	0.156	62.3	0.280	-47.4
1400	0.443	159.2	2.345	52.0	0.168	61.8	0.277	-49.3
1500	0.441	156.0	2.209	49.4	0.179	61.0	0.276	-51.9
1600	0.446	153.4	2.090	46.5	0.191	60.2	0.274	-54.4
1700	0.447	151.1	1.975	43.9	0.203	59.2	0.271	-57.6
1800	0.452	147.5	1.891	41.1	0.216	58.3	0.268	-60.2
1900	0.452	145.1	1.807	38.4	0.228	57.3	0.270	-63.7
2000	0.453	142.3	1.730	35.7	0.239	56.3	0.267	-66.4





6-41 Tsukuba, Isahaya, Nagasaki, 854-0065 Japan

Keep safety first in your circuit designs!

ISAHAYA Electronics Corporation puts the maximum effort into making semiconductor products better and more reliable, but there is always the possibility that trouble may occur with them. Trouble with semiconductors may lead to personal injury, fire or property damage. Remember to give due consideration to safety when making your circuit designs, with appropriate measures such as (1) placement of substitutive, auxiliary, (2) use of non-farmable material or (3) prevention against any malfunction or mishap.

Notes regarding these materials

- These materials are intended as a reference to our customers in the selection of the ISAHAYA products best suited to the customer's application; they don't convey any license under any intellectual property rights, or any other rights, belonging
- Customer's application; they don't convey any license under any intellectual property rights, or any other rights, belonging ISAHAYA or third party.

 ISAHAYA or third party.

 ISAHAYA Electronics Corporation assumes no responsibility for any damage, or infringement of any third party's rights, originating in the use of any product data, diagrams, charts or circuit application examples contained in these materials.

 All information contained in these materials, including product data, diagrams and charts, represent information on products at the time of publication of these materials, and are subject to change by ISAHAYA Electronics Corporation without notice due to product improvements or other reasons. It is therefore recommended that customers contact ISAHAYA Electronics Corporation or an authorized ISAHAYA products distributor for the latest product information before purchasing product listed
- ISAHAYA Electronics Corporation products are not designed or manufactured for use in a device or system that is used under circumstances in which human life is potentially at stake. Please contact ISAHAYA electronics corporation or an authorized ISAHAYA products distributor when considering the use of a product contained herein for any specific purposes, such as apparatus or systems for transportation, vehicular, medical, aerospace, nuclear, or undersea repeater use.

 The prior written approval of ISAHAYA Electronics Corporation is necessary to reprint or reproduce in whole or in part these
- If these products or technologies are subject to the Japanese export control restrictions, they must be exported under a license from the Japanese government and cannot be imported into a country other than the approved destination. Any diversion or re-export contrary to the export control laws and regulations of Japan and/or the country of destination is prohibited.

 •Please contact ISAHAYA Electronics Corporation or authorized ISAHAYA products distributor for further details on these
- materials or the products contained therein.