DESCRIPTION

2SC6120 is a silicon NPN epitaxial type transistor designed with high collector current, low $V_{\text{CE}(\text{sat}).}$

FEATURE

● High collector current

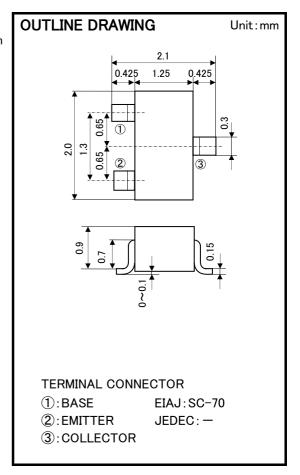
 $I_{C(MAX)}$ =600mA

●Low collector to emitter saturation voltage

 $V_{CE(sat)}$ <0.3 V_{max} (IC=150mA、IB=15mA)

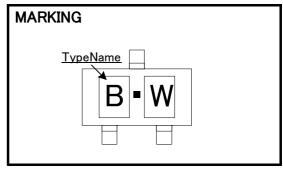
APPLICATION

For switching application, small type motor drive application.



MAXIMUM RATINGS (Ta.=25°C)

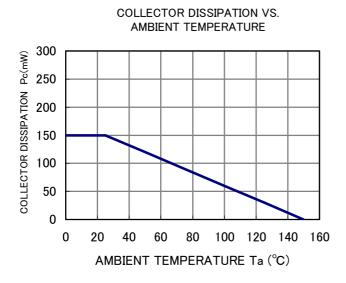
記号	項目	定格値	単 位	
V_{CEO}	Collector to Emitter voltage	40	V	
V_{CBO}	Collector to Base voltage	75	V	
V_{EBO}	Emitter to Base voltage	6	V	
$I_{\rm C}$	Collector current	600	mA	
P_{c}	Collector dissipation	150	mW	
T_{j}	Junction temperature	+150	°C	
T_{stg}	Storage temperature	−55 ~ +150	°C	

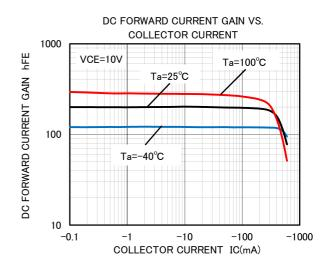


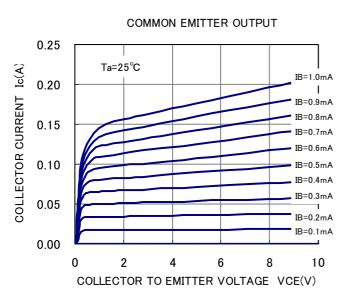
ELECTRICAL CHARACTERISTICS (Ta.=25°C)

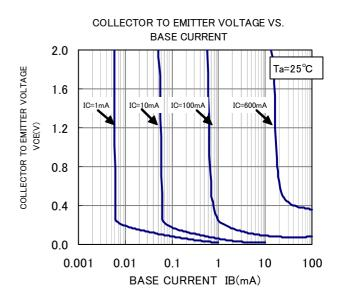
Symbol	Parameter	Test condition	Limits			11.2
			Min	Тур	Max	Unit
$V_{(BR)CEO}$	C to E break down voltage	IC=1mA、IB=0	40	_	_	V
$V_{(BR)CBO}$	C to B break down voltage	IC=10uA、IE=0	75	_	_	V
$V_{(BR)EBO}$	E to B break down voltage	IE=10uA、IC=0	6	_	_	V
\mathbf{I}_{CBO}	Collector cut off current	VCB=60V、IE=0	_	_	100	nA
\mathbf{I}_{EBO}	Emitter cut off current	VEB=3V、IC=0	_	_	100	nA
h_{FE}	DC forward current gain	IC=150mA、VCE=10V	100	_	300	_
$V_{CE(sat)}$	C to E saturation voltage	IC=150mA、IB=15mA	_	_	0.3	V
$V_{BE(sat)}$	B to E saturation voltage	IC=150mA、IB=15mA	0.6	_	1.2	V
f_T	Gain band width product	IE=-20mA、VCE=20V、f=100MHz	_	250	_	MHz
C_{ob}	Collector output capacitance	VCB=10V、f=1MHz	_	_	8	pF

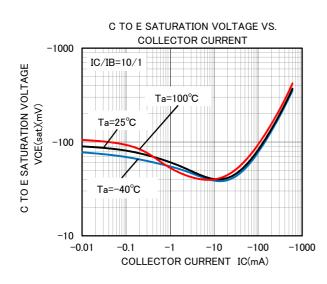
TYPICAL CHARACTERISTICS

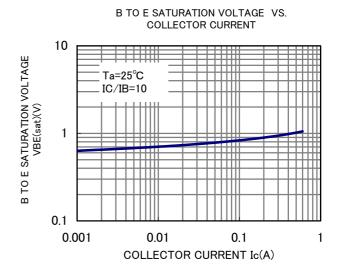


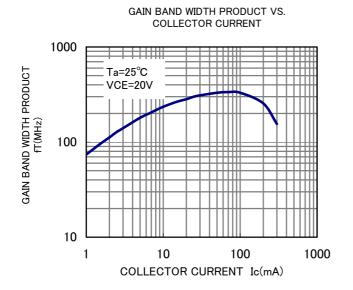


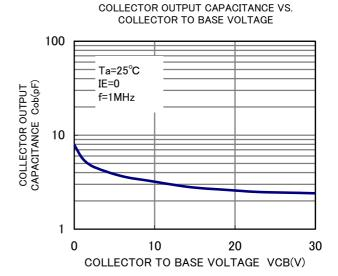


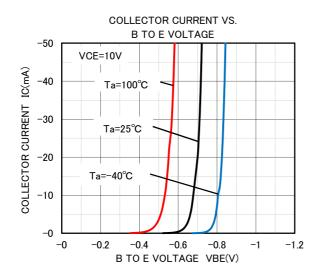














6-41 Tsukuba, Isahaya, Nagasaki, 854-0065 Japan

Keep safety first in your circuit designs!

ISAHAYA Electronics Corporation puts the maximum effort into making semiconductor products better and more reliable, but there is always the possibility that trouble may occur with them. Trouble with semiconductors may lead to personal injury, fire or property damage. Remember to give due consideration to safety when making your circuit designs, with appropriate measures such as (1) placement of substitutive, auxiliary, (2) use of non-farmable material or (3) prevention against any malfunction or mishap.

Notes regarding these materials

- These materials are intended as a reference to our customers in the selection of the ISAHAYA products best suited to the customer's application; they don't convey any license under any intellectual property rights, or any other rights, belonging
- Customer's application; they don't convey any license under any intellectual property rights, or any other rights, belonging ISAHAYA or third party.

 ISAHAYA or third party.

 ISAHAYA Electronics Corporation assumes no responsibility for any damage, or infringement of any third party's rights, originating in the use of any product data, diagrams, charts or circuit application examples contained in these materials.

 All information contained in these materials, including product data, diagrams and charts, represent information on products at the time of publication of these materials, and are subject to change by ISAHAYA Electronics Corporation without notice due to product improvements or other reasons. It is therefore recommended that customers contact ISAHAYA Electronics Corporation or an authorized ISAHAYA products distributor for the latest product information before purchasing product listed
- ISAHAYA Electronics Corporation products are not designed or manufactured for use in a device or system that is used under circumstances in which human life is potentially at stake. Please contact ISAHAYA electronics corporation or an authorized ISAHAYA products distributor when considering the use of a product contained herein for any specific purposes, such as apparatus or systems for transportation, vehicular, medical, aerospace, nuclear, or undersea repeater use.

 The prior written approval of ISAHAYA Electronics Corporation is necessary to reprint or reproduce in whole or in part these
- If these products or technologies are subject to the Japanese export control restrictions, they must be exported under a license from the Japanese government and cannot be imported into a country other than the approved destination. Any diversion or re-export contrary to the export control laws and regulations of Japan and/or the country of destination is prohibited.

 •Please contact ISAHAYA Electronics Corporation or authorized ISAHAYA products distributor for further details on these
- materials or the products contained therein.