High Speed Switching Silicon P-channel MOSFET

DESCRIPTION

INJ0303AC1 is a Silicon P-channel MOSFET.

This product is most suitable for use such as portable machinery, because of low voltage drive and low on resistance.

FEATURE

- Drive voltage -2.0V
- ·Low on resistance.

 $R_{\text{DS(ON)}}\!\!=\!\!50\text{m}\,\Omega\,(\text{TYP})$ @I $_{\!D}\!\!=\!\!-1.5\text{A},\,V_{\text{GS}}\!\!=\!\!-4.0\text{V}$

 $R_{DS(ON)} = 70 \text{ m} \Omega \text{ (TYP) } @I_D = -1.5 \text{ A, } V_{GS} = -2.5 \text{ V}$

 $R_{DS(ON)}$ =90m Ω (TYP) $@I_D$ =-1.5A, V_{GS} =-2.0V

- · High speed switching.
- ·Small package for easy mounting.

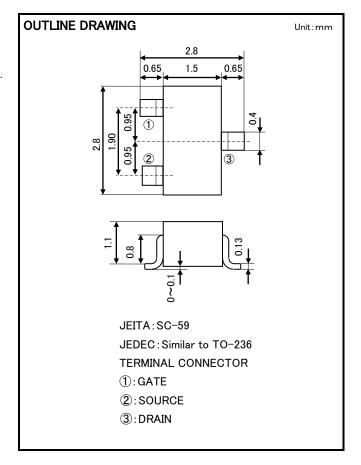
APPLICATION

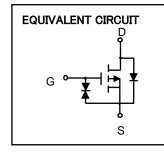
Switching

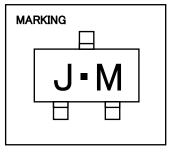
MAXIMUM RATINGS (Ta=25°C)

Parameter	Symbol	Rating	Unit	
Drain-source voltage	V_{DSS}	-12	V	
Gate-source voltage	V_{GSS}	±8	٧	
Drain current(DC)	I _D	-3.0	Α	
Drain current(Pulse)	I _{DP} *1	-6.0	Α	
Total power dissipation	P_{D}	200	mW	
	P _D *2	650	mW	
Channel temperature	T _{ch}	+150	°C	
Storage temperature	T_{stg}	−55 ~ +150	°C	

- *1 Pw \leq 10 μ s, Duty cycle \leq 1%
- *2 Package mounted on 20mm × 20mm × 1mm (Cu pad 100mm²) glass-epoxy substrate







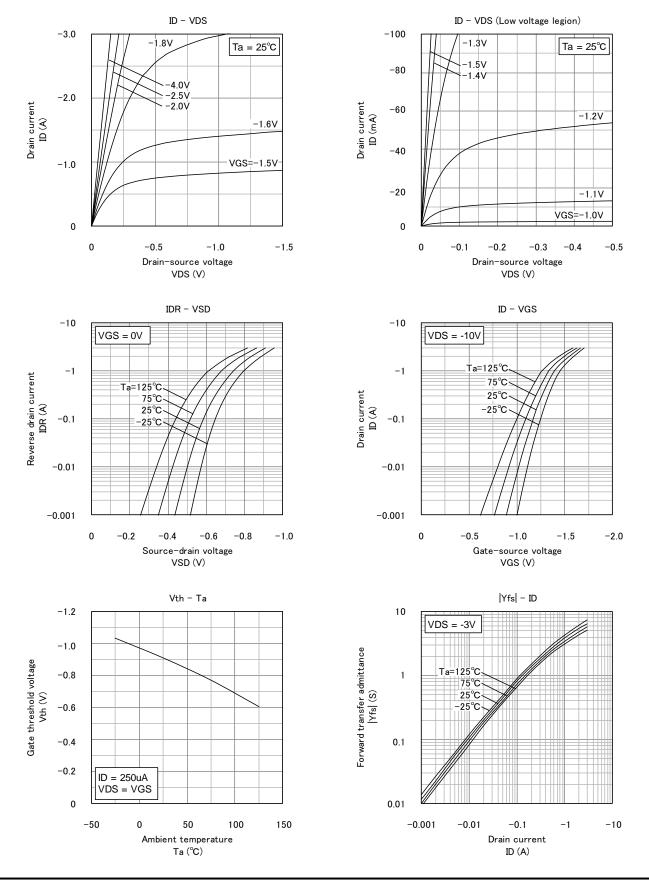
ELECTRICAL CHARACTERISTICS (Ta=25°C)

Parameter	Symbol	Test condition	Limit			Unit
		Test condition	MIN	TYP	MAX	Unit
Drain-source breakdown voltage	$V_{(BR)DSS}$	I _D =-100 μ A, V _{GS} =0V	-12	_	-	٧
Gate-source leak current	\mathbf{I}_{GSS}	$V_{GS}=\pm 5V$, $V_{DS}=0V$	_	_	±0.5	μΑ
Zero gate voltage drain current	\mathbf{I}_{DSS}	V _{DS} =-12V ,V _{GS} =0V	_	_	-1.0	μΑ
Gate threshold voltage	V_{th}	$I_D=-250 \mu A, V_{DS}=V_{GS}$	-0.4	_	-1.2	V
Forward transfer admittance	Y _{fs}	V_{DS} =-3V, I_{D} =-1.5A	3.6	_	-	S
Static drain-source on-state resistance	R _{DS(ON)}	I _D =-1.5A, V _{GS} =-4.0V	_	50	70	mΩ
		I _D =-1.5A, V _{GS} =-2.5V	-	70	95	
		I _D =-1.5A, V _{GS} =-2.0V	_	90	180	
Input capacitance	C _{iss}		-	650	-	pF
Output capacitance	Coss	V _{DS} =-10V, V _{GS} =0V, f=1MHz	_	190	-	
Reverse transfer capacitance	C _{rss}		_	150	-	
Switching time (turn on time)	t _{on}	V _{DD} =-10V, I _D =-1A	-	100	-	
Switching time (turn off time)	t _{off}	V _{GS} =0 ~ −2.5V	_	145	-	ns

INJ0303AC1

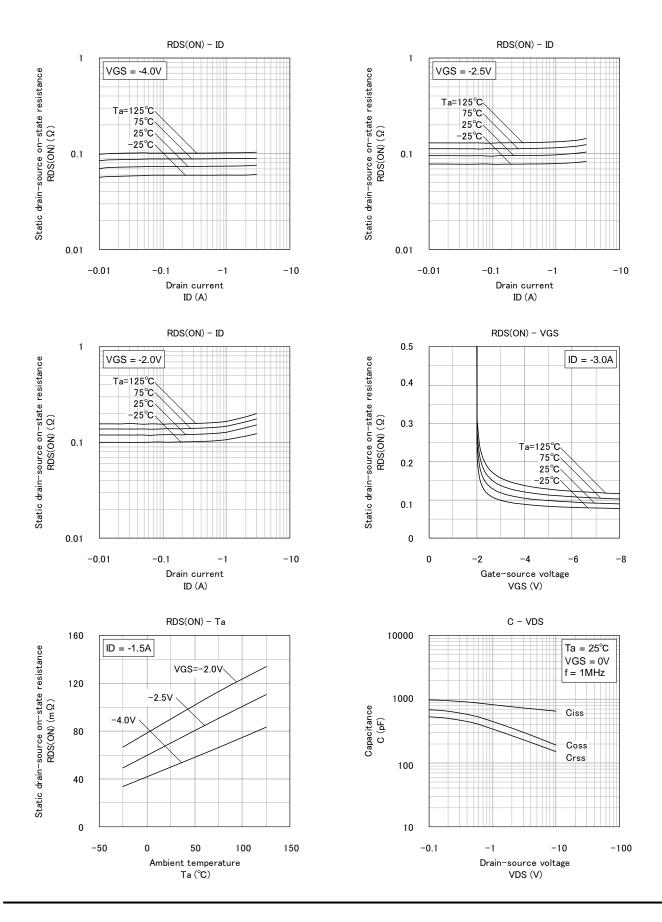
High Speed Switching Silicon P-channel MOSFET

TYPICAL CHARACTERISTICS



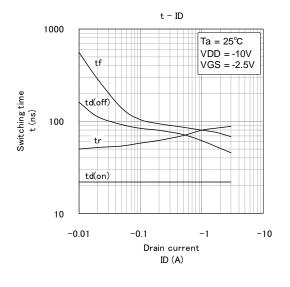
INJ0303AC1

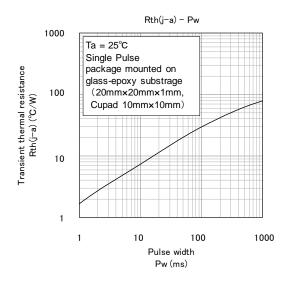
High Speed Switching Silicon P-channel MOSFET

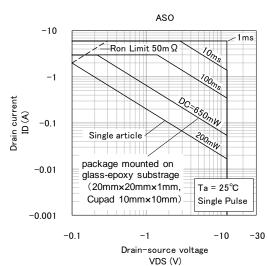


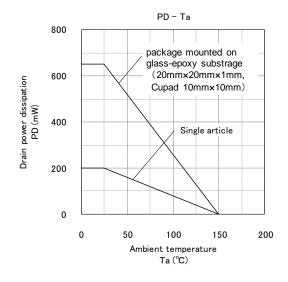
INJ0303AC1

High Speed Switching Silicon P-channel MOSFET

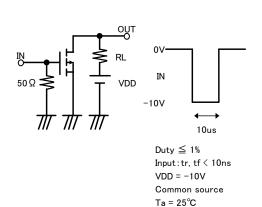


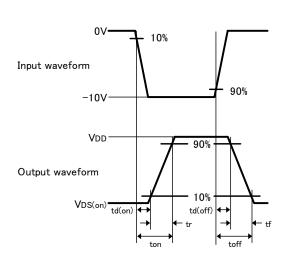






Switching time test condition





Keep safety first in your circuit designs!

ISAHAYA Electronics Corporation puts the maximum effort into making semiconductor products better and more reliable, but there is always the possibility that trouble may occur with them. Trouble with semiconductors may lead to personal injury, fire or property damage. Remember to give due consideration to safety when making your circuit designs, with appropriate measures such as (1) placement of substitutive, auxiliary, (2) use of non-farmable material or (3) prevention against any malfunction or mishap.

Notes regarding these materials

- •These materials are intended as a reference to our customers in the selection of the ISAHAYA products best suited to the customer's application; they don't convey any license under any intellectual property rights, or any other rights, belonging ISAHAYA or third party.
 •ISAHAYA Electronics Corporation assumes no responsibility for any damage, or infringement of any third party's rights, originating in the use of any product data, diagrams, charts or circuit application examples contained in these materials.
- All information contained in these materials, including product data, diagrams and charts, represent information on products at the time of publication of these materials, and are subject to change by ISAHAYA Electronics Corporation without notice due to product improvements or other reasons. It is therefore recommended that customers contact ISAHAYA Electronics Corporation or an authorized ISAHAYA products distributor for the latest product information before purchasing product listed herein.
- distributor for the latest product information before purchasing product listed herein.
 ISAHAYA Electronics Corporation products are not designed or manufactured for use in a device or system that is used under circumstances in which human life is potentially at stake. Please contact ISAHAYA Electronics Corporation or an authorized ISAHAYA products distributor when considering the use of a product contained herein for any specific purposes, such as apparatus or systems for transportation, vehicular, medical, aerospace, nuclear, or undersea repeater use.
- The prior written approval of ISAHAYA Electronics Corporation is necessary to reprint or reproduce in whole or in part these materials.
- If these products or technologies are subject to the Japanese export control restrictions, they must be exported under a license from the Japanese government and cannot be imported into a country other than the approved destination. Any diversion or re-export contrary to the export control laws and regulations of Japan and/or the country of destination is prohibited.
- Please contact ISAHAYA Electronics Corporation or authorized ISAHAYA products distributor for further details on these materials or the products contained therein.